

2023 Overview

V5 Plus Series



- Affordable Out of Vehicle Solution

- Works further than most will walk

- 10 years plus proven performance

- No on-site contention issues

- Powerfully simple





Most mobile devices



































Works with all LMR/LTE Radio/ Sat systems



LTE Systems P25 Trunked/Conv. MotoTrbo Trunked/Conv. **DMR Trunked/Conv. EDACS** and OpenSky **TETRA TDMA NXDN Trunked/Conv. Analog Conv. Satellite terminals** Legacy Trunking **Marine Band Airband** HF - SSB Military applications

TIME TO GET LIBERATED™





Plus Series



Relay Mode Enhanced in-to-building Coverage





Alternative Gateway Options



External battery connectivity





PRO Plus "Lone worker"







Passes all audio between radio and user User can trigger radio's emergency Headset and earpiece connectivity Wireless PTT button option

up to 500 maters





PRO Plus "Lone worker"







Dual Radio Configurations
Mandown monitor options
Lone worker "live mic" options
IP67 rated waterproof handset
AES 128 dynamic encryption
Public address capabilities

up to 500 meters







Pro Plus Handset



- Talk from shoulder Mic audio
- Extra loud-clear speaker audio
- Dynamic AES voice encryption
- Mandown Monitor option
- Gateway search & select
- Hirose audio accessory port
- Superb Tx noise reduction
- Rugged IP67 waterproof
- External battery charging
- Choice of mounting clips







Pro Plus Gateway



Standard- Up to 500 m. In cabin mount. Includes charging cup.



Highly compact minimalist design. Can be directly mounted at the rear of mobile with a short 15cm interface cable. Suited to deployments with shorter range requirements using internal antenna. Allows for a very easy installation.

X10DRMD-PU2

XIVG-PU2

Pro Plus systems provides 1 user an AES secure, exclusive communications channel. Internal* or rooftop antenna = Simple installation.



*reduced range





PRO Plus "Lone worker"

two unique user applications

Elite Plus "Team worker"









Elite Plus Virtual Team channel

Exclusive - use anywhere

License Free - no assignment or annual fees

AES Secure - 128 bit with dynamic key changes

Local - up to 1800ft /600 meter radius around vehicle

Local - up to 3300ft/1000 meters between users

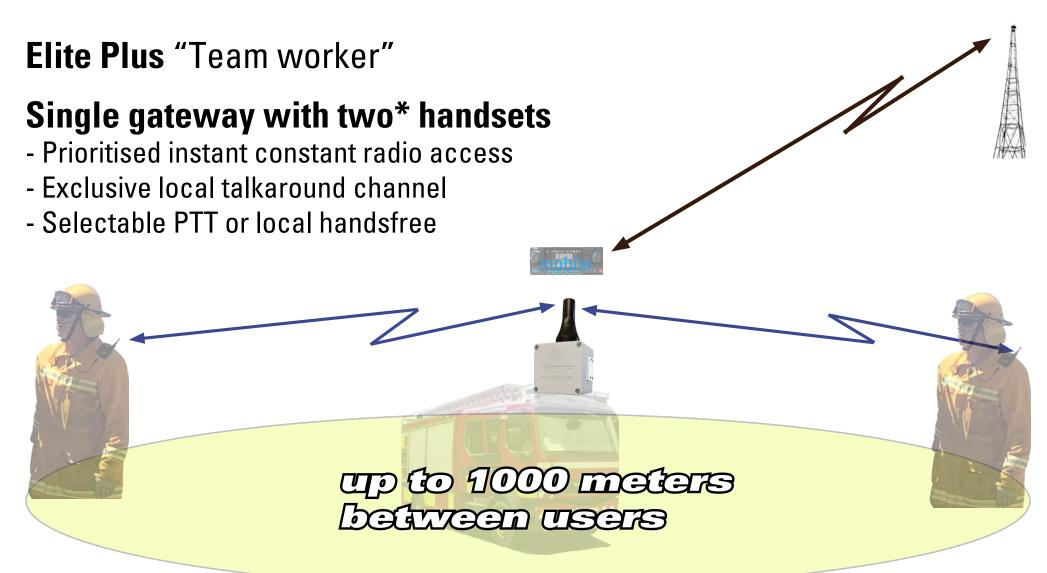
Standalone - up to a 800ft/250 meters between users (no gateway)

Constant host mobile radio access.

up to 600 meters reclius







^{*} three when NOT using Relay Mode or in applications not requiring multiple gateway deployments in the same locations/vehicle. We suggest you trial to make sure your operational requirements can be met before major 3HS1GW deployments.



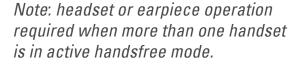


Elite Plus Handsfree

Double press Talkaround button to activate handsfree

LED glows magenta

PTT button
Press to talk
over main radio
system



Communication Modes

Radio PTT Local Talkaround PTT Local Handsfree

Handsfree Tones

Activation Tones
Deactivation Tones
Reminder Tone

Others respond by

pressing Local PTT or enter Handsfree mode










HANDSFREE ON-SITE TALKAROUND

... Police officers responding to a crime scene will be able in real time clearly communicate every nuance of their surroundings to their partner handsfree.

... either press to talk or totally hands free, whether jumping a fence, apprehending a suspect or securing a situation






HANDSFREE ON-SITE TALKAROUND

...Paramedics fighting to save a driver and passengers lives at a horror auto accident can now use both hands to do whatever needs to be done, while communicating constantly with their partners.

... When someone's life is in your hands, using them to push buttons shouldn't be how we have to communicate with your partners.






HANDSFREE ON-SITE TALKAROUND

... A fire crew arriving on-scene can immediately start securing the area, rolling out the hoses, connecting them, starting pumps ...

... Or have both your hands free to rescue an injured driver, to freely communicate with your fellow crew, totally hands free - even in the noisiest of environments.





HANDSFREE ON-SITE TALKAROUND

... An electrical utility worker up in a "bucket" will now be free to use both hands, not only enhancing their safety but increasing their effectiveness.

... Communicating critical information with their groundman... even in the stormiest of tempest. Every team equipped with Elite Plus, can now communicate on their own local on-site comms channel...either via PTT or handsfree.





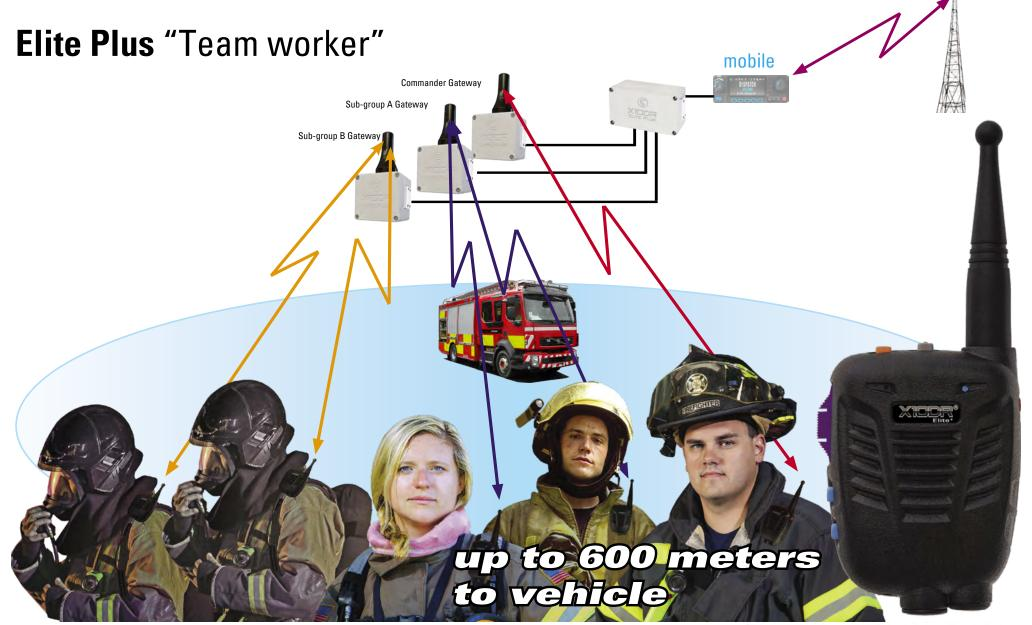
















Elite Plus Handset

Control can be:

- Talkaround (default)
- Main radio PTT
- Secondary radio PTT
- Public Address PTT
- Toggle PTT assignment

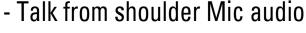
Control Emergency

Microphone

PTT

SP: Volume Up LP: Assignable SP: Volume Dn

LP: Assignable



- Extra loud-clear speaker audio
- Dynamic AES voice encryption
- Toggle PTT button assignment
- On-site Handsfree talkaround
- Wireless PTT Button option
- Mandown Monitor option
- Command relay mode
- Automatic relay mode
- Standalone mode (no gateway)
- Gateway search & select
- Hirose audio accessory port
- Superb Tx noise reduction
- Rugged IP67 waterproof
- External battery charging
- Choice of mounting clips







Elite Plus Gateways



X10DRMD-EX2

Standard gateway
- Up to 500 meters.
In cabin mount with charging cup.

Highly compact, minimalist design. Can be directly mounted at the rear of mobile with a 15cm interface cable. For limited range deployments use an internal antenna.



XIVG-EX2



Longer Range - Up to 600 meters. Roof top mount. Ideal for Fire, Command vehicles and Electrical Utility vehicles



XRTG-EX2

- Each Elite Plus gateway provides 2/3 users with their own AES secure, exclusive on-site comms channel while maintaining instant mobile radio network access.
- Only one rooftop antenna required Simple installation.







XEX2 Elite Plus Extra Handset

- On-site handsfree full duplex
- Wireless PTT button option
- Mandown monitor option
- IP67 waterproof handset







Includes:
Mobile vehicle charger
Dual adaptor
Two 50cm interface cables









X10DR Enhancements



XWPB Wireless PTT Button Provides:

- Mimics side button assignment
- For finger use "Handsfree" PTT
- Velcro attachment strap
- Good tactile touch
- Simple handset pairing
- Low battery alert in handset
- 23 days constant use
- Low cost CR2032 Li-lon cell
- Rugged & Watertight IP65+

(Also work with Elite and Pro models requires firmware update for XWPB)

XTBM Wired Talkback Microphone

Provides:

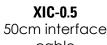
- Toggle Side PTT assignment
- Talk and listen to X10DR handsets
- Can talk over radio channel also
- Use as wired in vehicle handset
- Rugged & Weatherproof IP55
- Standard mobile hangup clip
- Strong resilient curly cord
- includes XDIA adaptor, XIC0.5 cable and Mounting clip





Mounting Clip







cable



XDIA Dual Adaptor





Mandown Biometric Monitor

Buttons Monitored Radio PTT Talkaround PTT Emergency

Movement Monitored movement in any plane is continually monitored for change. Allowance is made for user breathing, normal sitting, standing state, etc.

Alarm Protocol*

Personnel safety protocol is automatically enabled whenever XMD equipped handset is removed from charger (wireless, mobile or desktop chargers)

- 1/ >2 Mins no activity Pre alert starts.
- 2/ Pre-alert tones sound from handset for 30 secs if still no user action.
- 3/ Emergency triggered, other related handsets will sound alert tone**.
- 4/ Pause with user reminder feature.
- 5/ Custom option "30 second Live Mic".

* Assumes fitted and enabled in XFPK programmer ** programamble





X10DR Find Me™





Search for lost handsets or when user fails to respond.

Loud audible alert tone sounds from handset until reset.

If handset is out of range the gateway continues to search.

TIME TO GET LIBERATED™





X10DR Chargers & Mounts



X3MK

3 way charger mount. Use with XMVC chargers. includes XDCC-RJ and 3 x XIC-0.15.12VDC input.

X3MK-B

3 way charger mount with DC battery back up. Use with XMVC chargers. These mounting kits provides built-in back up Li-lon battery power to recharge up to 3 handset batteries when isolated 'after hours' from vehicle battery. Connects to vehicle switched battery output. Includes 3 x XIC-0.15 & XDCC-RJ 12VDC input.



XMVC

Mobile Charger - Recharge in 3-4 hours from flat.

- Disables Mandown monitor.



XMDM2

Multi directional mount for gateway/XMVC



external battery cable 90cm Hirose to USB-A (use with powerbank).



XDTC

Desktop Charger recharge in 3-4 hours from flat 5V/110-240VAC.



XPB-C14B

In-line power bank provides built-in back up Li-lon battery power to recharge 1/2 handset batteries when isolated 'after hours' from vehicle battery.



X6WC

6 Way charger

- recharge in 3-4 hours from flat. 12V/110-240VAC.





X10DR Vehicle antennas





XMPA

Multi-polarity roof mount vehicle antenna kit with 5.2m LMR200 low loss coax and a fitted RP-SMA-M connector

Using alternate antennas or coax may cause significant range reduction





X10DR Junction Boxes



XDIA
Dual Interface
Adaptor



XJB
6 way multi unit junction box



XMG2 Hughes 2100 MSat interface



15 Watt DC-DC isolation junction box Supplies up to 3 gateways Includes XIC-0.15 Dimensions 50x50mm





XFSB
Firefront /Handsfree smart box
3 Gateway/ 2 Radio
Incl. 1 x XIC-0.4 interf. Cable



XSJB (V2)
Dual Radio junction box
3 Gateway/ 2 Radio
Incl. 1 x XIC-0.4 interf. Cable



XDCF
DC Low Pass Filter
Includes XIC-0.15
Dimensions 50x50mm



XDCC 12V DC, 3A fused, 1m cable 2 pin



XDCC-RJ 12V DC, 3A fused, 1m cable RJ45





Elite Plus Firefront™

XCCP Firefront™ Command Control Panel Allows:

- Individual radio receive access by gateway
- Individual radio transmit access by gateway
- Send "return to vehicle" Find Me alarm to all handsets





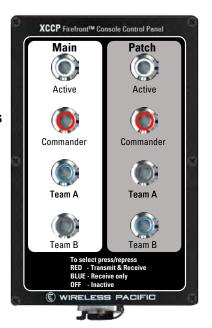
Enables Radio access

Commander Handset/s

Team A Handset/s

Team B Handset/s

Red = Tx&Rx access
Blue = Rx only access



XFSB-EXT Firefront™ roofmount Smart Box ®

Provides:

- Triple gateway connectivity
- Dual mobile radio connectivity
- Inter-gateway handsfree capability
- Control Panel remote control access









X10DR Headsets



WPHFH Industrial Grade Handsfree Headset

Provides:

- Noise cancelling microphone
- Across ear speaker design
- Directly plugs into handset
- "Keyed" Plug for easy plug-in
- Molded Hirose HR10 reliability
- 4mm OD high reliability cable



WPULH-X10

in line PTT

Ultra liight headset

Use with/ without XIPB

Industrial heavy duty noise cancelling headset Use with/without XIPB in line PTT

WPSHD



XMCH-C Closed face motorcycle headset Use with/without XIPB in line PTT



XIPB In-line PTT suits all X10DR audio X10 and XMCH accessories



For reference only Purchase elsewhere

WPWLP-X10D

Large In-Line PTT-for Draeger or similar breathing apparatus





WPATH Industrial Grade Acoustic Tube Headset

Identical to WPHFH Headset but:

- Replaceable short acoustic tube
- Ear mold (3 sizes) stays secure
- Allows sharing OH&S friendly





Advanced Ear Mic with 2.5mm twist and lock ear receivers



WPITRQ-X10 WPTEP-TL WPTEH-TL WPEH-TL WPBEH-TL WPEB-TL WPLEH-TL



XMS

10W Elite IP67 Speaker
Can be mounted
externally for Public
Address use, or
internally for in-car
monitor.




WP3WS-X10
Lightweight covert 3 wire acoustic tube audio accessory



WPTEP
Acoustic tube ear receiver with 3.5mm connector



WPEH
Across ear large receiver
with 3.5mm connector







X10DR Service Aids

EXTENDED WARRANTY

Extend your warranty up to five years from shipments









XBCT
X10DR Battery Charger Tester
- for checking chargers.



XATB2-US

X10DR Advanced Test Box - includes XMS External Speaker and AC adaptor









XFPK

Field Programming Kit
- Use with programmer and
XGALA Tuning Tool.





Elite Plus with Command Relay Mode On

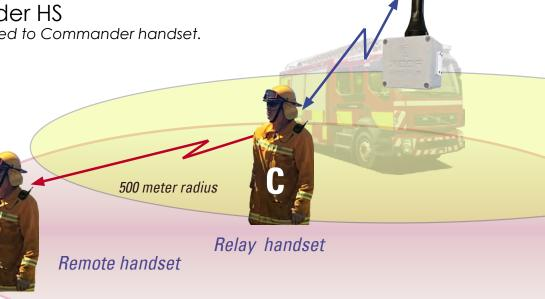
1 Gateway with 1 Relay Mode handset with 1 Remote handsets

Commander activates Relay Mode (LP VOI Up)
Remote HS either walks out of GW range and auto connects to Commander HS
Or

Short presses "Search" (Off/On) immediately

connects to Commander HS

Remote handsets need to be paired to Commander handset.



250 meter radius





Elite Plus with Command Relay Mode On

1 Relay Mode handset with 1 Remote handsets - No Gateway connection

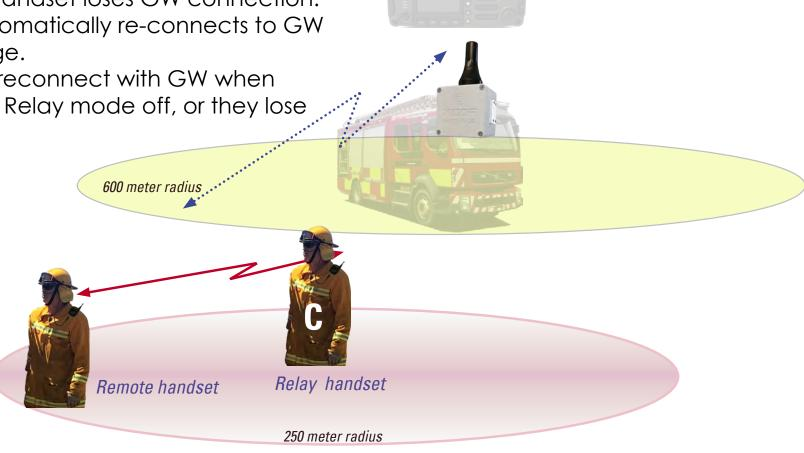
Commander handset remains connected to remote handsets if Relay handset loses GW connection. Relay handset automatically re-connects to GW

when back in range.

Remote handsets reconnect with GW when

Commander turns Relay mode off, or they lose

connection.



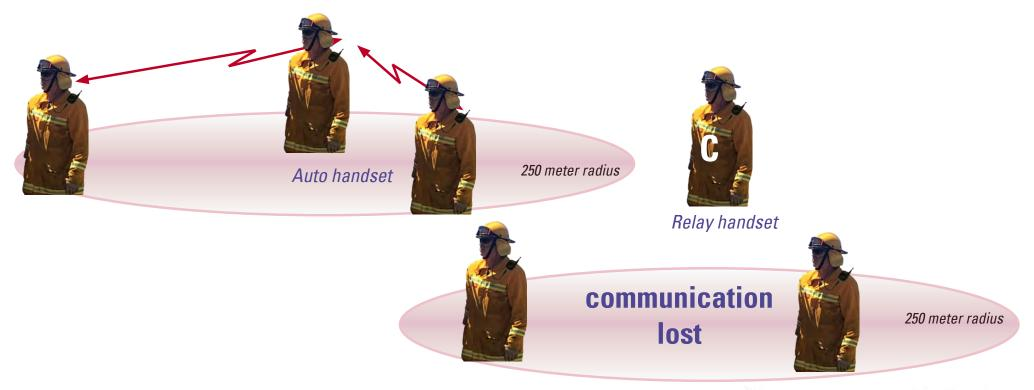




Elite Plus with Command Relay Mode On

1 Relay Mode handset with 2 Remote handsets - No Gateway connection

Command Relay handset connects to other handsets. Handsets can reconnect with GW by short pressing "search" or wait until they lose connection. If connection with "Command Relay" handset is lost all handsets will search for GW or nearby Command relay handset and reconnect if possible.







Elite Plus with Automatic Relay Mode On

1 Gateway with 1 Relay Mode handset with 1 Remote handsets

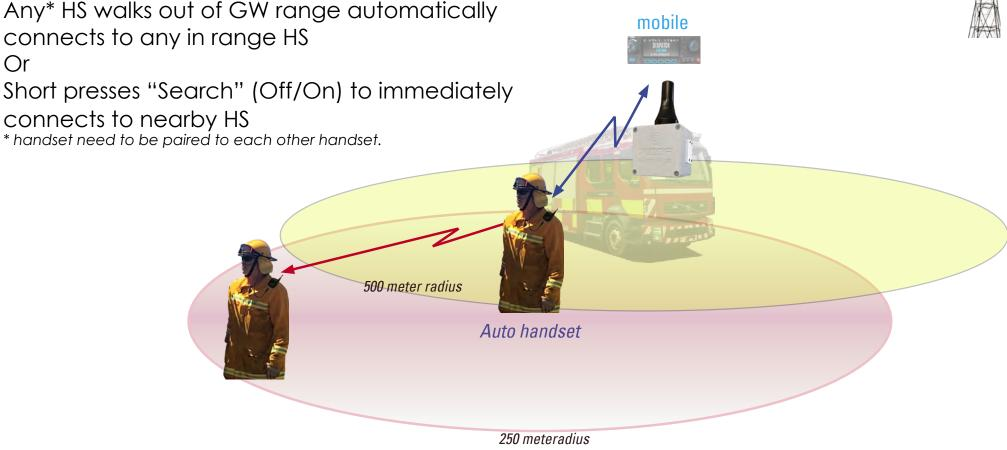
Relay Mode always active in all handsets (LP Vol Up to OFF)

Any* HS walks out of GW range automatically connects to any in range HS

Or

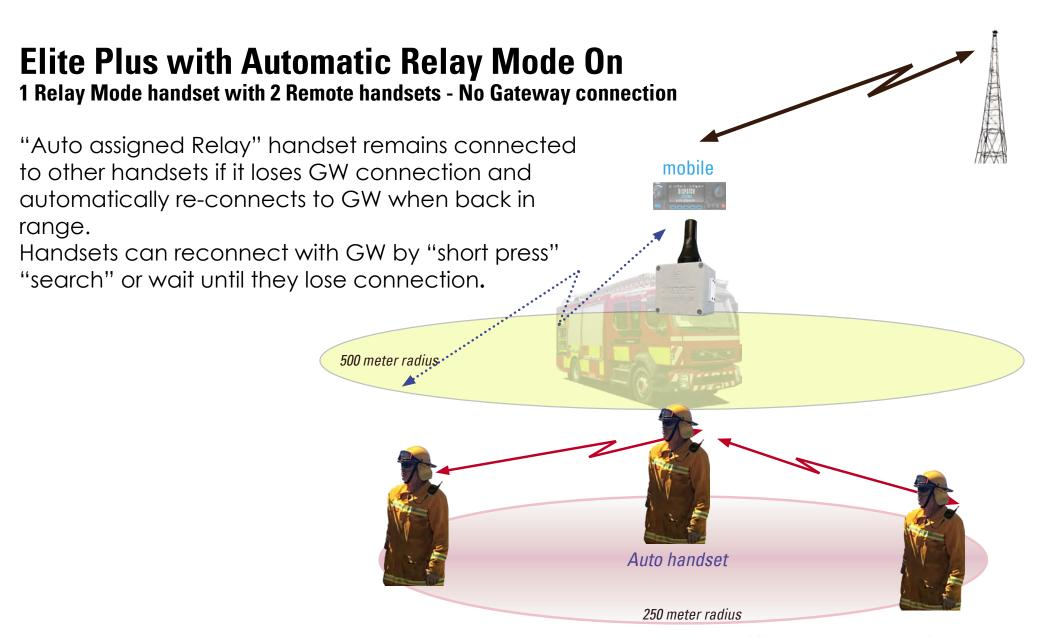
Short presses "Search" (Off/On) to immediately

connects to nearby HS







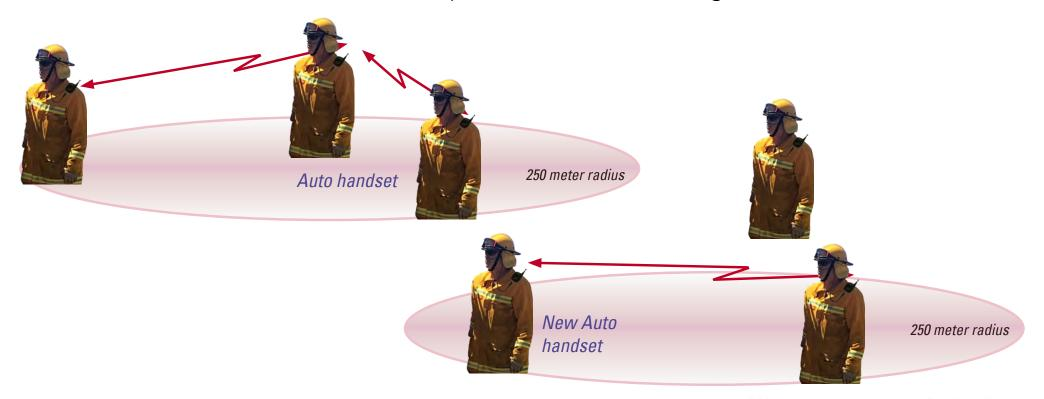




Elite Plus with Automatic Relay Mode On

1 Relay Mode handset with 2 Remote handsets - No Gateway connection

"Auto assigned Relay" handset remains connected to other handsets and will automatically re-connect to GW when back in range. Handsets can reconnect with GW by short pressing "search" or wait until they lose connection. If connection with the "Auto assigned Relay" handset is lost, then other handset will try to link with other in range handsets.

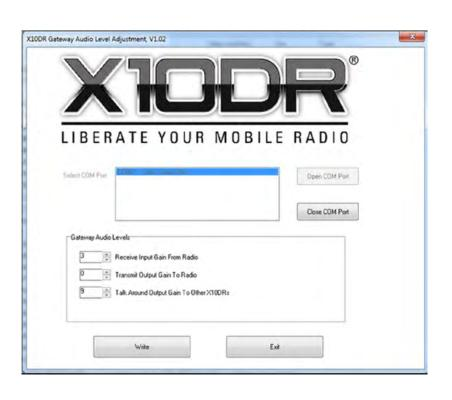






XGALA Gateway Audio Level Adjuster

- Optimize YOUR AUDIO QUALITY AND LOUDNESS



"Fast tune" audio adjustment

Adjust Gateway Transmit audio output to radio Adjust Gateway Receive audio input from radio Adjust Gateway handset to handset audio level

Simply to use:

Run X10DR Gateway Audio Level PC App.
Plug USB cable into the gateway's USB port
Set your levels while listening to transmissions
Unplug- you're finished - it's that quick and easy

Download App for free: www.x10dr.com





TIME TO GET LIBERATEDTM

Thankyou